

940nm 2W VCSEL Diode with Photo Diode VP-0940I-002W-1C-2A0

Features

- Single wavelength
- Low wavelength drift
- Oxide isolation technology
- Low threshold current
- High reliability
- Easy to collimate

Applications

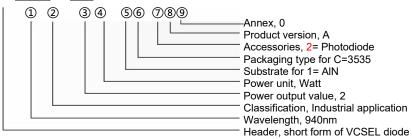
- 3D sensors
- Lidars
- IR illuminations
- Medical applications
- Proximity sensors

PRODUCT IDENTIFY

Part Number	Description	
VP-0940I-002W-1C-2A0	940nm 2W VCSEL+ Photodiode	

CODE RULES

e.g. VP-<u>0940</u> I - <u>002</u>W - 1C - 2 A 0



Photodiode	Range	filter	substrate	responsivity
1	400-1100 nm	no	Si	0.97@850nm
2	870-970nm	yes	Si	0.98@940nm

Absolute maximum ratings

Parameter	Symbol	Rating	Unit
Case Operating Temp	Тор	-40 to 85	°C
Storage Temp	Tsto	-40 to 105	°C
Reflow Soldering Temperature	Tsdr	260°C(10s)	°C
Reverse Voltage	Vr	5	V
Maximum Continuous Current	Imax	3.5	A
ESD exposure (Human body) model	ESD	2K	V

- Stresses greater than those listed under "Absolute Maximum Ratings" may cause permanent damage to the device. This is a stress rating only and functional operation of the device at these or other conditions above those indicated in the operations
- section for extended periods of time may affect reliability.

 In its maximum rating diode laser operation could damage its performance or cause potential safety hazard such as equipment failure.
- Electrostatic discharge is the main reason for the laser fault of the diode. Take effective precautions against ESD. When dealing with laser diodes, use the wrist strap, grounding work surface and strict antistatic technology.

05/22 / V1 / MH-IF / brightlaser/vp-0940i-002w-1c-2a0

Germany and Other Countries Laser Components Germany GmbH Tel: +49 8142 2864-0 Fax: +49 8142 2864-11 info@lasercomponents.com www.lasercomponents.com

France

Laser Components S.A.S. Tel: +33 1 39 59 52 25 Fax: +33 1 39 59 53 50 info@lasercomponents.fr www.lasercomponents.fr

United Kingdom

Laser Components (UK) Ltd. Tel: +44 1245 491 499 Fax: +44 1245 491 801 info@lasercomponents.co.uk www.lasercomponents.co.uk Nordic Countries

Laser Components Nordic AB Tel: +46 31 703 71 73 Fax: +46 31 703 71 01 info@lasercomponents.se www.lasercomponents.se

Laser Components USA, Inc. Tel: +1 603 821-7040 Fax: +1 603 821-7041 info@laser-components.com www.laser-components.com

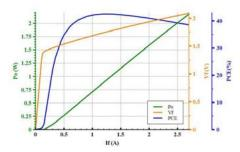


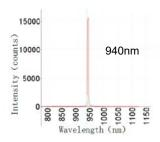
Optical-electrical characteristics @25°c

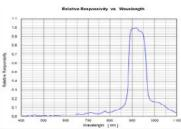
Parameters	Conditions	Symbol	Unit	Min.	Тур.	Max.
Optical Power	I _F =2.5A	Po	W	-	2	-
Threshold Current	-	I _{TH}	Α	-	0.15	-
Forward Current	-		Α	-	2.5	-
Power Conversion Efficiency		η	%	-	39	-
Slope Efficiency	-		W/A	-	0.88	-
Emission Area	-		um	-	532×632	-
Peak Wavelength	P _o =200 mW		nm	930	940	950
Laser Forward Voltage	I _F =2.5A	V_{F}	V	-	2.04	2.06
Series Resistance	I _F =2.5A	R	Ω	-	0.26	0.28
Beam Angle	I _F =2.5A		Degrees	-	30	-
Wavelength Temp. Drift	I _F =2.5A		nm/°C	-	0.07	-
Soldering Temperature	-	-	°C	-	-	260(10s)
Substrate	AIN					

Note: Electro-Optical Characteristic with a package or diffuser would require further evaluation. Values are based on limited sample size and estimated values.

III. LIV Graph and Wavelength



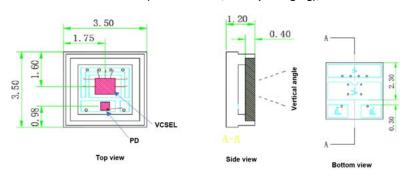




Tel: +46 31 703 71 73 Fax: +46 31 703 71 01 info@lasercomponents.se www.lasercomponents.se

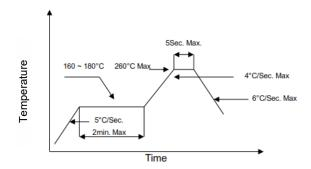
IV. Mechanical Schematics

VP-0940I-002W-1C-2A0 (substrate AIN, 3535 packaging), unit:mm



Note: There may be some changes between sample and drawing, thus, the actual spec please refer to the sample that you received. And if any question please contact us.

V. SMT reflow soldering curve



Note: Reflow soldering can be operated only one time. During the temperature ramp-up, no forces may be exerted on the VP which could deform or damage them. After soldering completed, please also do not process until the product temperature ramp down to room temperature.

VI. Treatment and protection measures

Soldering precautions

The temperature of soldering iron must be controlled under 300 °C during manual soldering. Also, VCSEL can be only soldered one time with the soldering time less than 3s. But, It is very hard to control the soldering temperature and homogenize solder paste because of the smaller size of VCSEL. In addition, it is easy to damage VCSEL structure even causes VCSEL losing efficacy. So, we advise you to use re-flow soldering machine for operation.

Storage precautions

Our products were sealed by aluminum foil bag attaching packed desiccant, they are moisture

3

www.lasercomponents.co.uk



proof and anti-static. Please handle these gently to avoid damage. At the same time, please be ready for storage and take some moisture-proof measures to keep VCSEL away from dampness that may causes reliability failure.

Before opening, VCSEL must be kept below 30°C with 60% RH. Recommend for use within 90 days.

After opening, VCSEL must be kept in an environment that temperature lower than 30° C and humidity lower than 60° RH and used up within 24 hours. When the storage humidity reaches and exceeds 60° , the products must be dehumidified at 60° C for more than 24 hours before use.

Others

- 1. Please use solder paste to cure the laser diode.
- 2. Please make sure that the heat of VP has been completely conducted to metal shell, to avoid affecting the optical power output.
- 3. This VP can be only used in constant voltage and current.
- 4. Operating voltage and current, refer to the table in paragraph II.
- 5. Please do not aim the laser to people or animal.
- 6. You can observe the laser spot through an image monitoring equipment.
- 7. Please do not touch VP surface by naked hands or squeeze the sealant on VP surface, or it may cause wrong optical angle and distorted laser spot, even damage the VP.
- 8. Please use ceramic suction nozzle to such on the VP, so as to avoid VP sticking to the nozzle.
- 9. Please add a 0.02 s blowing action after locating the laser diode to aluminum substrate.

VII. Revision history

Revision		Date	Description	
	V.01	2020/07/03	The first official edition (2C3)	

^{**}Brightlaser reserves the right to make modification at any time due to improved design from time to time, the merit behind is in order to supply the best product possible

Laser diode product components are intended for use in a user-devised end system. However, these products are capable of emitting laser radiation. Extreme care must be exercised during their operation. Only persons familiar with the appropriate safety precautions should operate a laser product. Directly viewing the laser beam or exposure to specular reflections must be avoided. Serious injury may result if any part of the body is exposed to the beam. The eye is extremely sensitive to the infrared radiation and therefore, proper eye wear must be worm at all times. Use of optical instruments with these products may increase eye hazard. Always wear eye protection when operating.



Germany and Other Countries