




S124M12 Ribbon Fiber Fusion Splicer



S124M12 Combining the functions of multiple machine's into one!



Rollable Ribbon - It bends, molds and rolls into shapes - combining benefits of loose and ribbon fibers, creating the best high-density platform for any application!



Authorized Distributor of FITEL Products in the Americas

Features and Benefits

- Easily exchangeable fiber guide V-grooves
- Up to 12-fiber ribbon splicing 15-second-high speed splicing
- operation Applicable for both 250 µm and
- Applicable for both 250 µm an 200 µm pitch ribbon fiber
- Simple operation with touch panel and GUI
- 3 Bright LED's to illuminate the operation area
- Wi-Fi connectivity for smartphone data management and control

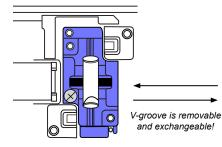
Overview

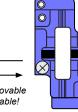
The powerful FITEL S124M12 Hand-Held Ribbon Fusion Splicer delivers fast and reliable optical splicing for both 200 and 250 μ m pitched ribbon fiber even under rigorous environmental conditions. The S124M12 combines multiple functions into one machine, offering a wider range of capabilities that unites innovative technology, cost savings and opens the door to an entirely new range of applications.

Product Description

Designed with end users in mind, the FITEL S124M12 Fusion Splicer delivers rapid splicing/heating with reliable and consistent results. This fusion splicer is suitable for the use of hyper-scale ribbon cable, and is an excellent choice for a variety of deployments including Data Centers, Metro, Backbone and Long-Haul applications.

A broad range of new features that enhance communication, ease of use, portability and field durability have been combined together to make the S124M12 Fusion Splicer one of the most powerful and user-friendly fusion splicing machines available today.









Easily exchangeable 200 and

250 µm fiber guide V-grooves



3 LED's provide a bright operation environment



Detachable fiber clamp operation for easy fiber setting



Touch panel and Wi-Fi network connectivity

Drop Impact Resistance Performance and Environmental Resistance Performance

Drop impact	Vertical drop test (5 sides excluding the top side) is conducted from a height of 76 cm and the normal operation is confirmed.
Impact protection	The normal operation is confirmed after dropping a 500 grams weight of IK 07 grade from height of 40 cm onto the equipment.
Dust proof	The normal operation is confirmed after putting the equipment in a device containing dust of 25 µm or less for 8hours.
Drip proof	The normal operation is confirmed after exposing water droplet of IPX 2 grade with 3mm/min to 4 sides for 2.5 min or more tilted by 15 degrees.

Splicer and Tools for 12-Ribbon Splicing

Description	V-Groove	Fiber Holder	Stripper	Cleaver
200 µm pitch ribbon	FVG-12-P200	S712A-12e-P200	S218R-200	S326R
250 µm pitch ribbon	FVG-12-P250	S712A-012 (Flat) or S712A-12e (Rollable)	S218R-200	S326R
200 - 250 μm pitch conversion	FVG-12-P250	PCH-01-12e (L or R) and S712A-12e (Rollable, R or L)	S218R-200	S326R



V-Groove



Stripper



Cleaver



Specifications

-			
Applicable fibers*1	SM (ITU-T G.652 / G.657A1 / G.657A2), MM (ITU-T G.651), DS (ITU-T G.653) NZD (ITU-T G.655), UBIF (ITU-T G.657B3)		
Fiber count	2, 4, 6, 8, 12		
Cladding diameter	125 µm		
Fiber coating diameter	Single fiber: 200 μm, 250 μm, 900 μm Ribbon fiber: 200 μm, 250 μm, 200-250 μm pitch transition (with holders)		
Fiber cleaving length	10mm		
Average splice loss*2	SM: 0.05dB MM: 0.03dB DS: 0.08dB NZD: 0.08dB BIF: 0.05dB		
Typical splice time	12-fiber ribbon: 15sec. Single fiber: 13sec.		
Typical heating time	12-fiber ribbon: 28sec. Single fiber: 13sec.		
Splice program	Max. 300		
Heat program	Max. 100		
Applicable protection sleeve length	40mm / 60mm		
Tension test	1.96N		
Discharge compensation function	Automatic correction according to temperature and atmospheric pressure		
Optical fiber observation method	Two-way observation from X and Y axes		
Monitor	4.3 inch wide LCD monitor with touch screen		
Magnification	24X magnification		
Splice result storage / Image capture capacity	Last 10,000 splices / Last 100 images to be automatically captured		
Dimensions	139W x 209D x 114H mm (not including shock absorber) 179W x 246D x 131H mm (including shock absorber)		
Weight	1.8kg (with battery)		
Data output	USB ver.2 mini B x 1 port, Standard A x 1 port		
Power source	AC : 100-240V (50/60Hz) DC : 11-24V		
Battery capacity*3	170 splice and heating cycles		
Electrode life*4	2,000 splice		
Operating condition	Altitude: 0-2,000m Wind protection: 15m/s Operating temperature: -10 to +50 °C (non-condensing)		
Storage condition	-40 to +60 °C (non-condensing)		

*1 Corresponding to optical fiber in compliance with ITU-T recommendation.

*2 This numerical number is the one when measured for the purpose to show the fusion splice characteristics in the testing method of IEC 61073-1, it is not the one to guarantee the splicing loss. *3 Number of times that the fusion splicing of the fiber and the heat reinforcement can be performed continuously at a rate of once a 90seconds at the

room temperature (20°C) condition when using a new 100% charged battery. The number of times you can use depends on the state of the battery and usage. *4 The number of times will vary depending on the state of the electrode rod and the operating environment.

Standard Package

Item	Model No.	S124M12-3-0 (Qty)	S124M12-3-1 (Qty)
S124M12 main body	S124M12- X-A-0001	1	1
Hard carrying case	HCC-05	1	1
Battery pack	S947	1	1
Spare electrode	ELR-01	1	1
AC adapter	S979	1	1
AC power cord	-	1	1
Cooling tray	CTX-03	1	1
Cleaning blush	VGC-01	1	1
Electrode sharpener	D5111	1	1
Tool case	TCC-01	1	1
LCD anti-reflective sheet	ARS-01	1	1
Quick Reference guide	FTS-558	1	1
Instruction manual	UMC-03	1	1
Wi-Fi dongle	WFD-01	0	1



3



Accessories

Item	Model No.
Thermal Stripper	S218R-200
Ribbon Cleaver	S326R
Fiber Wipes	FW-01
Fiber Preparation Fluid	FPF-01

Optional Components

Item	Model No.	Qty
Soft carrying case	SCC-01	1
Battery charger	S980	1
Angled stand	AGS-02	1
Work belt	WBT-01	1
Neck strap work table	NSB-03	1
Neck strap	NSB-04	1
Transport jig	TRP-07	1
Pedestal for transport holder	TRH-03	1
USB cable	USB-01	1
Car cigarettes cable	CDC-04	1

Fiber Holder

Item	Model No.	Qty
Single Fiber holder (250 µm coating fiber)	S712S-250	1 pair
Single Fiber holder (900 µm coating fiber)	S712S-900	1 pair
250 µm Fiber holder (2-fiber ribbon)	S712A-002	1 pair
250 µm Fiber holder (4-fiber ribbon)	S712A-004	1 pair
250 µm Fiber holder (6-fiber ribbon)	S712A-006	1 pair
250 µm Fiber holder (8-fiber ribbon)	S712A-008	1 pair
250 μm Fiber holder (12-fiber FLAT ribbon)	S712A-012	1 pair
250 µm Fiber holder (12-fiber rollable ribbon)	S712A-12e	1 pair
200 µm Fiber holder (12-fiber ribbon)	S712A-12e-P200	1 pair
200-250 µm Pitch Conversion Holder (12-fiber rollable ribbon)	PCH-01-12e PCH-01-12e-R PCH-01-12e-L	1 pair 1 piece 1 piece

Fiber Guide V-Groove

Item	Model No.	Qty
200 µm Pitch 12-fiber	FGV-P200	1
250 µm Pitch 12-fiber	FGV-P250	1

FITEL is a registered trademark of Furukawa Denki Kogyo Kabushiki Kaisha

DBA Furukawa Electric Co., Ltd.

Copyright © 2020 OFS Fitel, LLC. All rights reserved, printed in USA.

OFS Marketing Communications Doc ID: FITEL-S124M12

ofs

Date: 02/20

Furukawa reserves the right to make changes to the prices and product(s) described in this document at any time without notice. This document is for informational purposes only and is not intended to modify or supplement any Furukawa warranties or specifications relating to any of its products or services.