1







# Structured Light Diffractive Optical Elements (DOE)


Structured light diffractive optical elements (DOE) are specially designed to split or shape a single laser beam to cover a large field of view.

By upgrading the production facilities, Holo/Or now can offer highangle, high-quality, high-efficiency beam splitters and beam shapers for both low and high-power applications ranging from mW to kW range.

Our DOE are made of either UV-grade Fused Silica, or low cost option such as polymer on glass or injection molded plastic. The main plastic types are: Polycarbonate, PMMA, Zeonex and Zoner.

Typical applications include structured light 3D sensing, LIDAR and light projection.

Holo/Or is happy to launch this new High-angle Diffractive Optical Elements (DOE) product line to meet our customers' demands.




## Specification Range

Possible multi-spot (dot/line generator) patterns	Random spots, Spot array (1xM), Spot matrix (MxN), Multi-line, Grid
Possible diffuser (homogenizer) patterns	Circle, Square, Rectangle, Line, Custom
Wavelength	266 – 2200 nm
Full angle @ 850 nm	Up to 80 x 80 degrees
Zero Order	Angle dependent, can be optimized for eye-safety
Material	UV grade fused silica, Polymer on Glass or Plastic
Dimension	From 2 x 2 mm up to 150 mm diameter (square or round)

www.lasercomponents.com







## Standard High Angle Structured Light DOE

- Our standard list of structured light DOE is constantly growing with new DOE available for mass production.
- Standard thickness for Fused Silica/polymer on glass is 1.5 mm.
- Standard thickness for plastic is 0.6 mm; All standard plastic DOEs do not have antireflective coating.
- All dimensions can be adjusted as per customer specifications.

#### Beam Splitter

#### Target DOEs


Multispot DOEs with the remark "target" is an element that produces a number of spots building a typical target, refer also to below image.


#### Random DOEs


Multispot DOEs with the remark "random" have a random pattern of spots, when 50% of the dot matrix are potential spots and will be "on", and this is determined by a randomizing algorithm.

#### Standard MS DOEs

Multispot DOEs without any additional remark, show a homogenous distribution of the spots, as shown in the image below:







Туре	Wavelength [nm]	Dimensions [mm]	Full angle [deg]	Number of spots	Efficiency (%)
MS-447-Q-N-X	532	6 x 8	33.3x38.7	164 [target]	64.3
MS-466-Q-N-X	532	6 x 8	33.3×38.7	92 [target]	63.4
MS-467-Q-N-X	532	10×10	30.77×30.77	181x181 [random]	67
MS-469-850-N-X	850	10x10	32×32	101×101 [random]	66.8
MS-470-850-N-A	850	20x20	33.02×33.02	128x128 [standard MS]	69.5
MS-509-915-N-X	915	20x20	35.91×35.91	127x127 [standard MS]	80
MS-543-905-N-A	905	10x10	4.994×4.994	12x12 [standard MS]	82.2

Germany & Other Countries Laser Components GmbH Tel: +49 8142 2864 - 0 Fax: +49 8142 2864 - 11 info@lasercomponents.com www.lasercomponents.com

Laser Components S.A.S. Tel: +33 1 39 59 52 25 Fax: +33 1 39 59 53 50

info@lasercomponents.fr www.lasercomponents.fr United Kingdom

Laser Components (UK) Ltd. Tel: +44 1245 491 499 Fax: +44 1245 491 801 info@lasercomponents.co.uk www.lasercomponents.co.uk



3





# Diffuser / Homogenizer

Туре	Wavelength [nm]	Dimensions [mm]	Diffusion angle [deg]	Output shape	Efficiency (%)
HM-293-Q-N-A	532	10x10	5x5	Square	67
HM-297-915-N-A	915	20×20	0.955x1.91	Rectangular	67.7
HM-298-915-N-A	915	20×20	0.955x1.91	Rectangular	82.2
RD-217-850-N-A	850	10x10	25.56	Round	67.7

Fax: +49 8142 2864 - 11 info@lasercomponents.com www.lasercomponents.com

www.lasercomponents.fr