





# **PDV-P7002**

#### **Light Dependent Resistor (LDR) CdS Photocell**

The PDV-P7002 is a light dependent resistor with sensitivity in the visible light region. The CdS photoresistor cell is on a 2-pin ceramic and the device surface is plastic encapsulated for moisture resistance.

Advanced Photonix's CdS Photocells are photoresistor cells for visible light measurement designed to sense light from 400 to 700 nm. Their resistance decreases as the light level increases with efficiency characteristics similar to the human eye. These Light Dependent Resistors (LDR) are available in a wide range of resistance values. They are available in a two leaded plastic-coated ceramic header or hermetically sealed TO metal cans.

# **Applications**

Industrial
Audio Compressors
Night Lights
Photography Light Meters
Solar Street Lights
Flame Detection

#### **Features**

Passive Resistance output

Ceramic Package

Available in Hermatically Sealed package

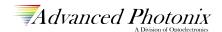
Available in a wide range of resistance values

PASSION FOR PHOTONICS
DS PDV-P7002 Rev. A

DS PDV-P7002 Rev. A









#### **Absolute Maximum Ratings**

Parameter	Symbol	Min	Max	Unit			
Voltage	V <sub>R</sub>	-	350	V			
Power Dissipation at 25°C	P <sub>D</sub>	-	400	mW			
Operating Temperature	T <sub>OP</sub>	-30	+75	°C			
Storage Temperature	T <sub>STG</sub>	-30	+75	°C			
Package	Ceramic						

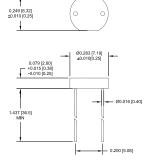
# Typical Electro-Optical Specifications at T<sub>A</sub>=23 °C

Parameter	Test Conditions	Symbol	Min	Тур	Max	Unit
Dark Resistance	After 10sec. @10Lux @2856°K	$R_{\scriptscriptstyle D}$	0.5	-	-	МΩ
Illuminating Resistance	10Lux@ 2856°K	R <sub>IL</sub>	4	-	20	ΚΩ
Sensitivity	Log (R100) - Log (R10)* 	S	-	0.75	-	Ω/Lux
Spectral Range	Flooded	Δλ	400	520	700	nm
Rise Time	10Lux @ 2856°K	t <sub>R</sub>	-	55	-	ms
Fall Time	After 10Lux @2856°K	t <sub>F</sub>	-	20	-	ms

 $^\circ$ R100, R10: cell resistances at 100Lux and 10Lux at 2856°K respectively.  $^\circ$ E100, E10: luminance at 100Lux and 10Lux 2856°K respectively.

#### **Mechanical Specifications**


Units are in inches (mm)



PASSION FOR PHOTONICS

DS PDV-P7002 Rev. A







#### **Care and handling instructions**

Your optoelectronic components are packaged and shipped in opaque, padded containers to avoid ambient light exposure and damage due to shock from dropping or jarring.

Care must be taken to avoid exposure to high ambient light levels, particularly from tungsten sources or sunlight.

- These components can be rendered inoperable
  if dropped or sharply jarred. The wire bonds are
  delicate and can become separated from the
  bonding pads when the component is dropped or
  otherwise receives a sharp physical blow.
- Most windows on photodiodes are either silicon or quartz. They should be cleaned with isopropyl alcohol and a soft (optical grade) pad.
- Photodiode exposure to extreme high or low storage temperatures can affect the subsequent performance. Maintain a non-condensing environment for optimum performance and lifetime.
- All devices are considered ESD sensitive.
   The photodiodes are shipped in ESD protective packaging. When unpacking and using these products, anti-ESD precautions should be observed.
- Photodiode packages and/or operation may be impaired if exposed to CHLOROETHENE, THINNER, ACETONE, TRICHLOROETHYLENE or any harsh chemicals.

### **Legal Disclaimer**

Information in this data sheet is believed to be correct and reliable. However, no responsibility is assumed for possible inaccuracies or omission. Specifications are subject to change without notice.

- Optoelectronic components in plastic packages should be given special care. Clear plastic packages are more sensitive to environmental stress than those of black plastic. Storing devices in high humidity can present problems when soldering. Since the rapid heating during soldering stresses the wire bonds and can cause wire to bonding pad separation, it is recommended that devices in plastic packages to be baked for 24 hours at 85°C.
- The leads on the photodiode SHOULD NOT BE FORMED. If your application requires lead spacing modification, please contact Advanced Photonix Applications group at Techsupport@advancedphotonix.com before forming a product's leads. Product warranties could be voided.
- Most devices are provided with wire or pin leads for installation in circuit boards or sockets. Observe the soldering temperatures and conditions specified below:
  - Soldering Iron: Soldering 30 W or less
  - Temperature at tip of iron 300°C or lower.
  - Dip Soldering: Bath Temperature: 260±5°C.
  - Immersion Time: within 5 Sec.
  - Soldering Time: within 3 Sec.
  - Vapor Phase Soldering, Reflow Soldering: DO NOT USE



PASSION FOR PHOTONICS
DS PDV-P7002 Rev. A

/ Germany and Other Countries LASER COMPONENTS Germany GmbH Tel +49 8142 2864 - 0 info@lasercomponents.com www.lasercomponents.com / France LASER COMPONENTS S.A.S. Tel +33 1 39 59 52 25 info@lasercomponents.fr www.lasercomponents.fr / United Kingdom LASER COMPONENTS (UK) Ltd. Tel +44 1245 491 499 info@lasercomponents.co.uk www.lasercomponents.co.uk